Cape Winelands District Municipality

IMPLEMENTATION OF SUPPLY CHAIN MANAGEMENT POLICY

For the 4th Quarter - 1st April 2018 to 30th June 2018

BACKGROUND

This report is in compliance with Reg. 6(3) of the Supply Chain Management Regulations¹ on the implementation of the Supply Chain Management Policy of the Cape Winelands District Municipality. The purpose of the report is to assist and strengthen the Executive Mayor's oversight role in the execution thereof. Furthermore, it must be made public in accordance with section 21A of the Municipal Systems Act.

POLICY

The Supply Chain Management Policy was initially adopted on 23 January 2006 and revised on the 25 May 2017 to comply with relevant legislation. It is fully compliant with National Treasury's prescripts. It has been advertised numerously and is available on Council's web page.

ACTIONS/PROCEDURES GIVING EFFECT TO POLICY IMPLEMENTATION

The Constitution of the Republic of South Africa, 1996 addresses this issue in section 217. When an organ of state in the national, provincial or local sphere of government, or any other institution identified in national legislation, contracts for goods or services, it must do so in accordance with a system which is fair, equitable, transparent, competitive and cost-effective.

To give orderly effect to the above the Supply Chain Management processes are categorised in;

- (a) Demand management
- (b) Acquisition management
- (c) Logistics management
- (d) Disposal management
- (e) Performance management
- (f) Other matters

(a) Demand management

Demand management requires timely planning and a management process that will ensure that all goods and services which are required are quantified, budgeted for and delivered in a timely and effective manner at the right locations and at the critical delivery dates. These goods and services must be of appropriate quality and quantity at a fair cost.

Furthermore, the required specifications must ensure that needs are met.

In order to further enhance the demand planning process, an annual procurement plan has been designed for implementation during the coming financial year. The final target

¹ Supply Chain Management Regulations: National Treasury General Notice 868, Gazette no. 27636 dated 30 May 2005.

dates for each project were determined with Council's approval of the final budget. Senior managers are accountable to ensure that the procurement process commences as per the target dates. Information is available in the financial system.

Specifications are unbiased and advertised in order to promote the five pillars of procurement as set out in the Constitution. It ultimately ensures that the needs are addressed effectively.

(b) Acquisition management

The system of acquisition management must ensure the following:

- (i) That goods and services are only procured in accordance with authorised processes;
- (ii) That expenditure on goods and services is incurred in terms of an approved budget as per section 15 of the Municipal Finance Management Act (Act 56 of 2003);
- (iii) That the threshold values for different procurement processes are complied with;
- (iv) That bid documentation, evaluation and adjudication criteria and general conditions of a contract are in accordance with any applicable legislation; and
- (v) That any Treasury guidelines on acquisition management are properly taken into account.

The procurement process is centralised. This is essential to ensure that all requests for quotations are actioned by the Supply Chain Management Unit which controls and manage compliance with the different thresholds of procurement. It must also combat the deliberate splitting of orders into smaller parts merely to avoid complying with the thresholds. Requests for competitive bids (in excess of R 30,000) and awards made are advertised on the municipal notice boards, website and in the press if more than R 200,000.

To give effect to the above, a coding system, by range (SCM Regulation 12) of procurement and value, was developed to control, manage and report on acquisitions.

A summary of the different categories of acquisitions made for the period is attached as **Annexure "A1"**.

Bid committees: The following table details the number of bid committee meetings held for the quarter under review:

TENDERS: > R200.000

Bid Specification Committee	No. of Meetings	No. of Items	No. of Agendas	No. of Minutes
APRIL 2018	2	15	2	2
MAY 2018	2	7	2	2
JUNE 2018	1	3	1	1
TOTAL	5	25	5	5

Bid Evaluation Committee	No. of Meetings	No. of Items	No. of Agendas	No. of Minutes
APRIL 2018	1	7	1	1
MAY 2018	1	1	1	1
JUNE 2018	2	10	2	2
TOTAL	4	18	4	4

Bid Adjudication Committee	No. of Meetings	No. of Items	No. of Agendas	No. of Minutes
APRIL 2018	1	6	1	1
MAY 2018	1	2	1	1
JUNE 2018	2	9	2	2
TOTAL	4	17	4	4

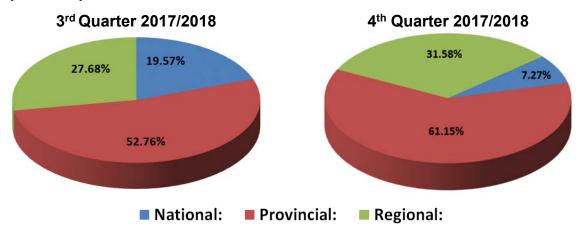
Formal written price quotations: (R 30,001 - R 200,000) The following table details the number of formal written price quotations that were awarded in the quarter under review:

FORMAL WRITTEN PRICE QUOTATIONS: R30,001 - R200,000

Evaluated & Awarded						
APRIL 2018	10					
MAY 2018	4					
JUNE 2018	8					
TOTAL	22					

Municipalities must report to National Treasury on all acquisitions in excess of R 100,000 on a monthly basis. Information is captured and approved directly on their CRA System. **Annexure "A2"** is a list of awards made.

Geographical expenditure:



Awards made to companies according to their Broad-Based Black Economic Empowerment (B-BBEE) level of contribution

As from 1st April 2017, the new Preferential Procurement Regulations, 2017 came into effect. The threshold value between the 80/20 and the 90/10 applications increased from R 1m to R 50m. It's also now prescriptive on issues such as cancellation, sub-contracting and market-related pricing.

The B-BBEE status level of contribution means the B-BBEE status received by a measured entity based on its overall performance using the relevant scorecard contained in the Codes of Good Practice on Black Economic Empowerment, issued in terms of section 9(1) of the Broad-Based Black Economic Empowerment Act. The scoring is done by an accredited institution. Auditors are no longer allowed to issue certificates. The scorecard contains elements such as ownership, management control, employment equity, skills development, procurement, enterprise development and socio economic development. A score is then calculated as prescribed by B-BBEE Act and the Codes of Good Practice, which places the supplier on a certain B-BBEE level. Each level earns a supplier a certain number of B-BBEE points which they can claim when bidding for goods and services above a value of R 30 000 (incl VAT).

New regulations passed on 06 May 2015 now provides that EMEs (Exempted Micro Enterprises) and QSEs (Qualifying Small Enterprises) can obtain eligibility by producing their own B-BBEE certificates in the form of an affidavit.

Break down of procurement to illustrate values spent with B-BBEE compliant suppliers:

B-BBEE status:		Number of Qualifying Suppliers		Value	spent	% of Total		
Level &	Value	3 rd Quarter 2017/2018	4 th Quarter 2017/2018	3 rd Quarter 2017/2018	4 th Quarter 2017/2018	3 rd Quarter 2017/2018	4 th Quarter 2017/2018	
Level 1	10/20	60	60	7 273 760.15	16 345 075.56	16.89%	34.22%	
Level 2	9/18	22	21	5 984 269.93	4 634 655.59	13.90%	9.70%	
Level 3	6/14	11	13	1 551 615.29	4 642 582.30	3.60%	9.72%	
Level 4	5/12	34	34	3 582 586.39	6 353 266.11	8.32%	13.30%	
Level 5	4/8	4	4	208 396.26	481 422.64	0.48%	1.01%	
Level 6	3/6	1	2	124 983.68	79 419.57	0.29%	0.17%	
Level 7	2/4	2	2	147 234.67	55 485.72	0.34%	0.12%	
Level 8	1/2	12	10	9 839 740.59	2 956 898.60	22.86%	6.19%	
No St	atus	168	187	14 341 112.86	12 218 487.25	33.32%	25.57%	
Tota	als	314	333	43 053 699.82	47 767 293.34	100.00%	100.00%	

Appeals by aggrieved bidders

No successful appeals were lodged by aggrieved bidders for the quarter under review.

Deviations from normal procurement processes

(i) Regulation 36(1)(a) Deviations (Sole provider, impractical, impossible, etc.)

Regulation 36 refers to acquisitions made in exceptional cases when it is impractical or impossible to follow the official procurement processes. Typical circumstances may be for emergency cases, if such goods or services are produced or available from a single provider only, such as agents, special works of art or historical objects where specifications are difficult to compile, or the acquisition of animals for zoos.

For the quarter under review, the total deviations approved by the Accounting Officer and or his delegated authority amounted to R 2,609,187.03 compared to the previous quarter's figure of R 3,610,204.56. This represents a decrease of 27.73%. It is noted that deviation values fluctuate during each period and will not necessarily reflect the same patterns. However, long-term contracts for e.g. software licencing, are now included in the totals. The table and chart on page five indicates the volumes and values of instances, per category (emergency, sole supplier/agent and impractical, etc.), for this quarter.

(ii) Regulation 16(c) and 17(1)(c) Deviations (< 3 Quotations)

In the acquisitioning process it is not always possible to obtain three responsive quotations. If it is in respect of written quotations, regulation 16(c) for a value R 2001 to R 10,000 complies, namely; the reasons must be recorded and reported quarterly to the accounting officer or another official designated by the accounting officer. For formal written price quotations, regulation 17(1)(c) for a value R 10,001 to R 200,000 complies, namely; the reasons must be recorded and approved by the chief financial officer or an official designated by the chief financial officer. In this instance the accounting officer must record the names of the potential providers and their written quotations.

For the quarter under review, regulation 16(c) deviations amounted to R 168,206.88 and regulation 17(1)(c) to R 1,988,722.96 respectively. The table and chart on page five indicates the volumes and values of instances where it was not possible to obtain at least three responsive quotations.

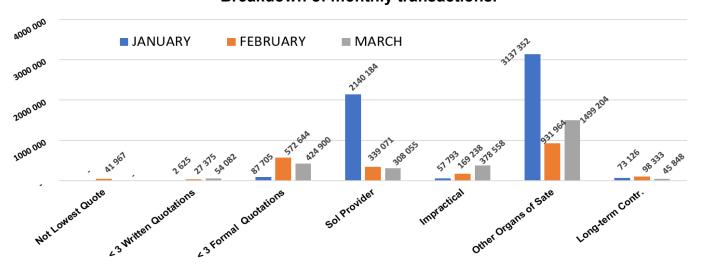
The Auditor-General changed his opinion and no longer perceives that instances of this nature constitutes a regulation 36(1)(a) deviation. It must also be noted that 47.14%, 33 of the 70 instances under review, were advertised on the municipality's notice boards and webpage. It represents 82.88% of the monetary value.

(iii) Summary of deviations from the normal procurement processes.

The following deviations occurred in the quarter under review. Full details thereof can be scrutinised in the quarterly report submitted to Council.

Commodity Description April to June 2018	< 3	EG.16(c) Written otations	< 3	G.17(1)(c) 3 Written lotations		DEV- EG.36(1) (a)(v) practical	L	DEV- EG.36(1) (a)(ii) ongterm ontracts	Other Organs of State		DEV- REG.36(1) (a)(ii) Sole Supplier		TOTALS	
AGENTS: SPECIALISED EQUIPMENT											7	287 656	7	287 656
BREAKFAST/LUNCH/SUPPER-OTHER	4	24 229	1	15 000									5	39 229
BUILDINGS - MAINTENANCE			6	377 401									6	377 401
CELL PHONE - SERVICE CHARGES							9	16 871					9	16 871
COMMUNICATION CENTRE							3	8 190					3	8 190
COMPUTER - DESKTOP - NEW			2	23 150									2	23 150
CONSULTANTS - PROFESSIONAL SERVICES			9	282 413							5	144 705	14	427 118
EQUIPMENT - ELECTRONIC/RADIO/Etc.			1	87 500									1	87 500
EQUIPMENT - OTHER			2	214 255									2	214 255
GARNISHING ORDERS									22	16 502			22	16 502
LICENSING - VEHICLES									62	6 108			62	6 108
MEDIA: NEWS PAPERS/MAGAZINES/Etc.									10	408			10	408
MISCELLANEOUS	3	15 584	5	168 272							3	8 040	11	191 896
OFFICE FURNITURE			3	196 260									3	196 260
PHOTOCOPY MACHINES							3	1 012 074					3	1 012 074
PRINTING & PUBLICATIONS	3	22 357	2	46 133									5	68 490
PROTECTIVE CLOTHING	1	7437			2	5 600							3	13 037
RENEWAL: SOFTWARE LICENSE											1	97 175	1	97 175
RENTAL - FIXED PROPERTY									6	22 904			6	22 904
RENTAL - OTHER	3	15 600											3	15 600
SERVICE LEVEL AGREEMENTS											2	33 909	2	33 909
SERVICES - ELECTRICAL									18	823 139			18	823 139
SERVICES - RATES & TAXES									9	241 314			9	241 314
SERVICES - REFUSE REMOVAL									12	21 246			12	21 246
SERVICES - SEWERAGE									12	22 395			12	22 395
SERVICES - TELEPHONE									3	1 110 239			3	1 110 239
SERVICES - WATER									15	295 256			15	295 256
SERVICING OF EQUIPMENT BY AGENT					6	112 546							6	112 546
SOFTWARE & SUPPORT											15	683 032	15	683 032
TRAINING (SPECIFIC)	1	8 000	9	510 282									10	518 282
TRANSPORT: PUBLIC	12	75 000	1	11 600									13	86 600
TOURISM PROJECTS / EXPOS									1	172 000			1	172 000
OFFICE EQUIPMENT			2	56 458									2	56 458
SERVICES - SPECIFIC SUPPLIER											1	17 571	1	17 571
SUBSCRIPTIONS - LEGAL					5	152 867				1			5	152 867
REGISTRATION FEES: SEMINARS/Etc.									1	5 000	1	28 950	2	33 950
PRE-PAY ELECTRICITY									1	11 500			1	11 500
Grand Total	27	168 207	43	1 988 723	13	271 013	15	1 037 135	172	2 748 011	35	1 301 039	305	7 514 128

Breakdown of monthly transactions.



(c) Logistics management

The system of logistics management must ensure the following:

- (i) Monitoring of spending patterns on types or classes of goods and services incorporating, where practical, the coding of items to ensure that each item has a unique number;
- (ii) Setting of inventory levels that includes minimum and maximum levels and lead times wherever goods are placed in stock;
- (iii) Placing of orders for all acquisitions other than those from petty cash;
- (iv) Before payment is approved, certification by the responsible officer that the goods and services has been received or rendered on time and is in accordance with the order, the general conditions of contract and specifications where applicable and that the price charged is as quoted in terms of a contract:
- (v) Appropriate standards of internal control and warehouse management to ensure that goods placed in stores are secure and only used for the purpose for which they were purchased;
- (vi) Monitor and review of the supplier/vendor performance to ensure compliance with specifications and contract conditions for particular goods or services. (See page 8)

(d) Disposal management

The system of disposal management must ensure the following:

- (i) Immovable property is sold only at market related prices except when the public interest or the plight of the poor demands otherwise;
- (ii) movable assets are sold either by way of written price quotations, a competitive bidding process, auction or at market related prices, whichever is the most advantageous;
- (iii) Immovable property is let at market related rates except when the public interest or the plight of the poor demands otherwise;
- (iv) All fees, charges, rates, tariffs, scales of fees or other charges relating to the letting of immovable property are annually reviewed; and
- (v) Where assets are traded in for other assets, the highest possible trade-in price is negotiated.

The municipality is complying with section 14 of the MFMA which deals with the disposal of capital assets.

(e) Performance management

The SCM policy requires that an internal monitoring system be established and implemented in order to determine, on the basis of retrospective analysis, whether the SCM processes were followed and whether the objectives of the SCM policy were achieved.

Various assessments by Provincial Treasury's SCM section, of which the last evaluation was from 9th to 11th July 2014, and external consultants has indicated that the municipality's processes and procedures are in line with legislative requirements. Specific attention is given to *inter alia*, the following aspects;

- (i) Compliance with chapter 11 of the Municipal Finance Management Act (Act 56 of 2003);
- (ii) Adherence to bid committee structures as stipulated in the Supply Chain Management regulations of 2005 and the Cape Winelands District Municipality's Supply Chain Management Policy;
- (iii) The applicable sections relating to points scoring and the evaluation of bids in terms of the Preferential Procurement Policy Framework Act (Act 5 of 2000 and regulations);
- (iv) Compliance with the code of conduct for Supply Chain Practitioners and Bid Committee Members; and
- (v) To propose improvements to the bid committee system and process.

(f) Other matters

Advertisements in the press

Advertising costs of R 111,134.13 were incurred in the procurement process for this quarter in relation to R 53,233.66 in the 3rd quarter of 2017/2018. It must be noted that some of the regular/annual quotations and tenders for the new financial year may have been advertised in this quarter.

CIDB – Construction Industry Development Board

Municipalities are required to advertise, register and maintain all contracts of a construction nature in excess of R 200,000 on the CIDB website.

AWARDS FOR THIS QUARTER:

CONTRACT NUMBER	AWARDED TO	DESCRIPTION	VALUE
T2017/046	PANCARE PROPERTY SERVICES CC	UPGRADE PERSONNEL QUARTERS, CWDM FIRE STATION, STELLENBOSCH	651,056.62
		TOTAL · P	651 056 62

Tenders and quotations evaluated on performance

Suppliers are evaluated on work performed or goods supplied for functionality, quality and performance. To evaluate the supplier, a document is prepared and issued to the relevant official who initiated the acquisition in respect of the previous year.

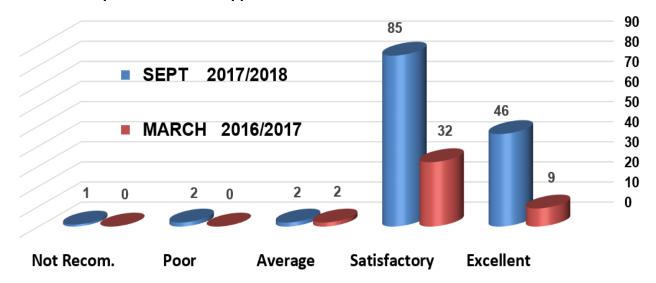
No tenders were evaluated for this quarter – Detail from the previous report is included for continuity:

	Ten	ders	Quot	ations
Financial Period:	March 2016/2017	September 2017/2018	March 2016/2017	September 2017/2018
COMMUNITY DEVELOPMENTAL SERVICES	1	11	9	20
CORPORATE SERVICES	1	16	3	10
FINANCE	1	2	1	2
LOCAL ECONOMIC DEVELOPMENT	0	2	0	3
ENGINEERING	21	26	5	30
GOVERNANCE	0	0	0	0
MUNICIPAL MANAGER OFFICE	0	1	1	1
RURAL & SOCIAL DEVELOPMENT	0	2	0	10
Grand Total	24	60	19	76

The evaluation is objective and based on five performance areas as indicated in the evaluation matrix on page nine.

The contract manger is responsible for the evaluation, but in the event that the supplier is rated lower than 18 points out of a possible of 25 (72%), he/she must be consulted and when agreed on the final rating, sign the evaluation document as proof of consultation. At this point any corrective measures are attended to.

Number and performance of suppliers evaluated:



Performance per category – improvement/deterioration on previous quarter:

Perf. Level	Category
1	Not Recom.
2	Poor
3	Average
4	Satisfactory
5	Excellent

Marc 2016/2	·	Septe 2017/		Movement (Evaluation must be		
# of Evaluations	% of Category	# of Evaluations	% of Category	objective per category in relation to the total)		
0	0.00%	1	0.74%	0.74%	Deterioration	
0	0.00%	2	1.47%	1.47%	Deterioration	
2	4.65%	2	1.47%	3.18%	Improvement	
32	74.42%	85	62.50%	11.92%	Deterioration	
9	20.93%	46	33.82%	12.89%	Improvement	
43		136				

Total:

Emanating from the prescribed procurement process, the municipality does not work with the same suppliers every year. Although there may be repetition of some, new suppliers are constantly entering into the process. Therefore, performance comparisons are measured on percentage per performance category rather than on the individual supplier. The two top levels should follow a natural cause and attention must be focused on the lower three.

EVALUATION MATRIX:

SUPPLIER PERFORMANCE ASSESSMENT								
Performance area	Ranking							
Project management and control	 Non existent or inadequate project management No evidence of formal controls in place 	 Project manager identified Simple project plan in place, no evidence of update/use Reliance on individuals rather than process Haphazard controls 	Project manager and team identified Project plan in place but limited evidence of update/use Project team managed through meetings – no use of tools Inconsistent change control	 Project manager has formal ownership of project and team Single point of accountability for decisions Formal project management processes followed Rigorous change control 	 Full and accountable project management process Detailed and controlled processes Full visibility of progress, issues and changes 			
Score	1	2	3	4	5			
Communications	 Difficult to contact or obtain a response Evidence of poor internal communications Response regularly inadequate 	Regular communications but often incomplete Response to queries inconsistent Reactive	 Fairly rapid response to queries Generally complete responses, but clarification often required 	Effective communications and relationships Generally proactive and complete responses Little clarification required	Excellent, open relationship Complete response to queries Pro-active and anticipates issues			
Score	1	2	3	4	5			
Flexibility	> Inflexible and reliant on contract	Some willingness to be flexible, but only short- term	> Willing to be flexible around project demands over medium term	High degree of flexibility around project and contract matters	Completely open and flexible – joint partnering arrangement focused on project			
Score	1	2	3	4	5			
Capability	➤ Inadequate capability ➤ Consistently missing critical deadlines or milestones ➤ Multiple design or production errors	Poor capability Some missing of critical deadlines or milestones Design or production errors not satisfactory	Satisfactory capability Almost no missing of critical milestones or deadlines Design or production errors not critical	Good capability No missing of critical milestones or deadlines Virtually no design or production errors	Excellent capability No missing of any project milestones or deadlines No design or production errors			
Score	1	2	3	4	5			
Delivery	➤ Frequently capacity constrained resulting in significant schedule problems ➤ Expediting regularly required	➤ Some capacity constraints with some impact on schedule ➤ Some expediting required	➤ Generally unconstrained and able to meet schedule ➤ Limited expediting required	Regular deliveries on schedule Limited capacity to reschedule to meet project changes Little or no expediting required	 Established track record of deliveries Capacity to reschedule to meet project changes No expediting required 			
Score	1	2	3	4	5			

NB: Where the specific category does not apply to the relevant evaluation or supplier, a rating of four (4) must be applied.

Evaluation Matrix: 01-05 = NOT RECOMMENDED; 06-10 = POOR; 11-15 = AVERAGE; 16-20 = SATISFACTORY; 21-25 = EXCELLENT

Improvement and/or deterioration of supplier performance.

Officials are not encouraged to give higher points just to achieve an artificial high-performance level and thereby avoid confrontation with the underperforming supplier. To achieve better results officials are encouraged to engage with poor performing suppliers, also during the execution of the contract, to capacitate better performance. Proper contract management will reduce unnecessary performance problems.

If it is found that a specific supplier does not meet the municipality's standard of service expectations, corrective measures must be taken, preferably while the project is in process, to guarantee a positive outcome.

Suppliers who do not meet the level of performance are given the opportunity to improve on their capacity, systems and procedures and, after a period of exclusion from the procurement process, can demonstrate that they indeed improved and are capable to deliver on the expected performance levels.

Disclosures

1. Transactions concluded with - "People in the Service of the State"

The Supply Chain Management Regulation 44 prohibits awards to persons in the service of the state and may not make any award to a person;

- (a) who is in the service of the state;
- (b) if that person is not a natural person, of which any director, manager, principal shareholder or stakeholder is a person in the service of the state; or
- (c) who is an advisor or consultant contracted with the municipality or municipal entity. Awards made to such entities must be investigated, and recommended to Council, by the Municipal Public Accounts Committee (MPAC) for further action as it may find applicable.

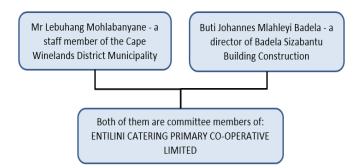
No instances of this nature were detected for the period under review.

2. Transactions concluded with - "Close family members of persons in the service of the state"

Supply Chain Management Regulation 45 does not prohibit awards to persons who have close family members working in the service of the state, but municipalities must disclose all amounts dispensed in excess of R 2,000. See **Annexure "A3"**.

3. Benefits received in terms of the Local Government: Municipal Systems Act 32 of 2000 — Schedule 1 sec 5(2) & Schedule 2 sec 5(1)

In addition to regulation 45, a councillor or staff member of a municipality who, or whose partner or business associate acquired or stands to acquire any direct benefit from a contract concluded with the municipality must declare it. In layman's terms, it can be referred to as an indirect or third-party relationship/association. See the illustration below and **Annexure "A4"** for identified instances.



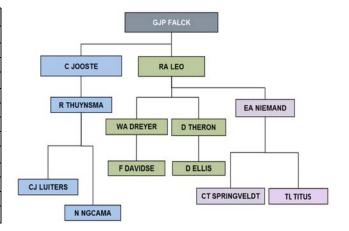
By association: (External)

An association is established when two or more individuals are connected through the same common purpose, e.g. committee members. If one of the members is a councillor or official and another member is a supplier of the municipality, an association is established, and must be declared by that councillor or official.

Staff component

The following officials are currently directly involved with the Supply Chain Management processes.

POST NAME	EMPLOYEE
Deputy Director: Supply Chain Management	GJP Falck
Senior Buyer	C Jooste
Senior Supply Chain Management Officer	R Thuynsma
Principal Clerk: Procurement	CJ Luiters
Procurement Clerk	N Ngcama
Manager: Supply Chain Management	RA Leo
Senior Storekeeper/Buyer	D Theron
Storekeeper/Buyer	D Ellis
Senior Storekeeper/Buyer	WA Dreyer
Storekeeper/Buyer	F Davidse
Senior Administrator: Quotations & Tenders	EA Niemand
Chief Clerk: Supplier/Database Administration	CT Springveldt
Chief Clerk: Supplier/Database Administration	TL Titus



Supplier database

National Treasury's Web-Based Central Supplier Database (CSD) was implemented through Circular No. 81 dated 18 March 2016 which came into effect on 1st July 2016. Council adopted this circular as per C.14.6 of 28 April 2016. Provincial Treasury is rolling out the program and facilitates communication with National Treasury.

As this report is written there are still unresolved issues on which National Treasury must issue instructions as to compliancy. The CSD is designed on National and Provincial legislation which is not the same as that of Local Government. For municipalities to comply with its legislation, some issues must still be addressed. National Treasury indicated in the circular that the following aspects are work-in-progress and further information will be provided once systems have been upgraded after consultation with relevant stakeholders:

- BBBEE Status
- CIDB
- Municipal Account status

For the interim it is therefore the responsibility of the municipality to continue with verification of any listing criteria which are not currently validated in the CSD system, for instance, proof of municipal accounts.

One aspect that National Treasury did not address in its circular is the "declaration of interest" by owners/partners/members/directors/shareholders which municipalities must obtain. The CSD do record all individuals that are listed on the Companies and Intellectual Property Commission's (CIPC – Registrar of Companies) database and verify their status in respect of "Restricted Suppliers" and "People in the service of the state". National treasury collects details of all officials in government departments and municipalities and verifies it against individuals on the CSD. However, not all parastatals may be covered to date.

Currently, the system providers (SAMRAS) in conjunction with National Treasury are busy to develop a "seamless" integration process where data can be updated directly from the CSD into the municipality's system. Details have not been rolled out. Considering the fact that National Treasury does not take any responsibility for data that they obtain from other parastatals, SARS, CIPC, etc., the municipality should not allow any data to be populated into its Supplier database.

National Treasury rolled out this CSD as a "ONE-AND-ONLY" database for the whole of the country. It confuses suppliers because municipalities still require documents to do its own accreditation.

A very important point to take notice of is that National Treasury made registration on the CSD mandatory with the following clause in its circular:

"With effect from 1 July 2016, Municipalities and Municipal Entities must use the CSD supplier number starting with (MAAA) which is auto generated by the Central Database System after successful registration and validation of the prospective provider as mandatory requirement as part of listing criteria for accrediting prospective providers in line with Section 14(1)(b) of the Municipal Supply Chain Management Regulations".

It implies that the municipality must still maintain a Supplier Database and accredit its suppliers. No SOP (Standardised Operating Procedure) has been issued to give more clarity on the issue and it can therefore be argued that the municipality only needs to obtain the CSD registration number to comply, and then its business as usual.

Notwithstanding all the discrepancies, the municipality adopted the circular and must manage all requirements of the current legislation. The Supply Chain Management Policy has been amended in terms of Council Resolution C.14.6 of 28 April 2016. No other Financial Policies are affected by the implementation of the circular.

To ensure that the municipality complies the following actions have been taken and/or are on-going:

- Training has been provided to all relevant officials;
- Suppliers was informed by e-mail and paper post of the requirements in January 2016 and repeated in April 2016;
- Notice has been circulated in three languages in the 2015/2016 third quarter of the Grapevine;
- All out going SCM correspondence includes a notice to this effect;
- Suppliers are requested to submit the mandatory CSD registration number when submitting bids;

- CSD registration numbers are recorded on the municipality's supplier database as prescribed; and
- Other avenues of promotion are continually investigated. (e.g. sms notifications)

To date 1,387 CSD registration numbers have been recorded and the Supply Chain Management Unit is confident that it is able to manage and comply with the requirements.

National Treasury also rolled out eTENDER which is a central portal where all spheres of government must advertise its tenders. This also brings its own challenges.

Statistics

Although the preference for SMMEs, HDIs, Woman, Youth and Disability has fallen away with the implementation of the new scorecards (B-BBEE), the information will still be captured for statistical purposes and reported on as far as possible.

Awards made to these groups:

	GROUP:	(i) SMMEs	(ii) BEEs	(iii) WOMEN	(iv) YOUTH	(v) DISABLED
	# of Suppliers	288	162	132	30	1
3 rd Quart 2017/2018	Rand Value	41 671 514.62	15 192 070.42	13 076 038.43	3 193 439.71	66.66
2011/2010	% of Total Rand Value	96.79%	35.29%	30.37%	7.42%	0.0002%
	# of Suppliers	302	170	132	30	2
4 th Quart 2017/2018	Rand Value	41 123 522.33	24 218 168.74	16 106 048.09	6 001 050.86	2 012.43
	% of Total Rand Value	86.09%	50.70%	33.72%	12.56%	0.0042%

^{*} When looking at amounts and percentages it must be remembered that SMMEs may also be BEEs/woman/etc.

- (i) Small, Medium and Micro Enterprises
- (ii) Black Economic Empowerment
- (iii) Woman Empowerment
- (iv) Youth Empowerment
- (v) Disabled Individuals

EXPENDITURE PER PROCUREMENT CATEGORY

A report on total expenditure per department is submitted to the Accounting Officer within five days of the end of each month on that month's activities. Total acquisitions, per procurement category for the last quarter, are illustrated: (Full detail is available on request)

Number of Transactions			Amount		
3 rd Quart 2017/2018	4 th Quart 2017/2018	Type of Procurement	3 rd Quart 2017/2018	4 th Quart 2017/2018	Description
918	1045	<r2000-no PROCUREMENT:</r2000-no 	429 346.04	626 110.00	Acquisitions less than R 2,000 - no procurement process is followed for small purchases.
371	397	3rd PARTY PAYMENT:	17 606 922.18	18 260 172.20	Transactions where procurement plays no role - contribution payments / S&Ts / etc.
89	63	COUNCIL POLICY/SUBSIDY:	2 190 926.61	2 329 381.90	Study Bursaries / Sponsorships / Donations / etc.
3	0	DEV-PPPFA SEC.2(1)(f)	41 967.06	0.00	The supplier selected for the contract/tenderer did not score the highest points.
157	172	DEV-MFMA SEC. 110(2)(a)	5 568 520.70	2 748 011.28	Goods and /or Services acquired from Other Organs of State/Municipalities. (Not normal municipal service accounts;)
52	35	DEV-REG.36(1)(a)(ii) Sole Suppliers	2 787 308.90	1 301 039.46	Transactions where no procurement process were followed (Sole Providers/Agents)
14	15	DEV-REG.36(1)(a)(ii) Long- term Contr.	217 306.68	1 037 134.85	Long term Contracts/ service providers - Telkom / Vodacom / Copy machines / etc.
11	13	DEV-REG.36(1)(a)(v) Impractical	605 588.97	271 012.72	Transactions where no procurement process were followed (Impractical to obtain quotations - e.g. Strip & repair)
2	0	DWAF: PRE-PROCURED	29 245.85	0.00	DWAF (Closed tender process) Contracts where the Cape Winelands District Municipality did not do the procurement.
49	60	PETTY CASH:	2 282.95	3 694.75	Mainly small out of pocket refunds.
196	191	FWPQ - <r30.000>3 WQ</r30.000>	1 020 580.73	1 344 338.69	Acquisitions made in terms of a full quotation process up to R 30,000 - minimum three quotes.
27	31	FWPQ - >R30.000 >3 WQ	921 702.38	1 295 058.57	Acquisitions made in terms of a full quotation process R 30,00 to R 200,000 - minimum three quotes.
14	27	REG.16(c) < 3 WQ	84 081.70	168 206.88	Acquisitions where it was not possible to obtain at least three quotations up to R 10,000
32	10	REG.17(1)(c) < 3 FWPQ	271 230.85	201 023.10	Acquisitions where it was not possible to obtain at least three quotations between R 10,000 – R 30,000
12	33	REG.17(1)(c) FWPQ - >R30.000	814 018.12	1 787 699.86	Acquisitions where it was not possible to obtain at least three quotations between R 30,000 – R 200,000 (Process was open on Web Page and Notice Boards)
41	34	STATUTORY PAYMENTS:	8 509 485.91	10 378 819.95	Prescriptive payments made in terms of legislation - licensing / taxes / membership fees / etc.
3485	3375	TENDER PROCESS:	55 058 707.22	32 835 073.87	Acquisitions made in terms of a full tender process on amounts above R 200,000
5 473	5501	TOTAL:	96 159 222.85	74 586 778.08	

NATIONAL TREASURY ANNEXURE "A2"

Municipalities must report to National Treasury on all acquisitions in excess of R 100,000 on a monthly basis. Information is populated directly into their system.

The following quotations and tenders were reported for the period. A total cumulative amount of **R 11,670,553.24** was awarded. However, it must be noted that some "availability tenders" are shared between suppliers. The total of the tender is listed for each because it is not known upfront what amount will actually be procured from individual suppliers.

	Contract Number	Type of goods/service acquired	Contract Date	Supplier	B- BBEE contri- bution	PRICE Points (90/80)	B- BBEE Points (20/10)	Contract Value ZAR	Premium Paid
1	Q2017/085	DIESEL MECHANIC TRAINING SKILLS PROGRAMME via ARTISAN RECOGNITION OF PRIOR LEARNING (ARPL) (PREVIOUS SECTION 28) TRADE TEST (12 MONTHS TRAINING INTERVENTION)	03/04/2018	THE AUTOMOBILE ASSOCIATION OF SA NPC T/A THE AA TECHNICAL COLLEGE (CPT)	0	80	0	200 000.00	0.00
2	Q2017/086	EARTHMOVING EQUIPMENT TRAINING PROGRAMME FOR (12 MONTHS TRAINING INTERVENTION)	03/04/2018	BREËRIVIER TRAINING DEVELOPMENT CC	4	80	12	200 000.00	0.00
3	Q2017/087	IN-HOUSE TRAINING INTERVENTION FOR GENERAL ASSISTANTS/DRIVERS MESSENGERS WITHIN THE MUNICIPALITY (OFFICE CLEANING AND MAINTENANCE TRAINING PROGRAMME) (12 MONTHS TRAINING INTERVENTION)	03/04/2018	ZIZI DOMESTICS (PTY) LTD T/A DOMESTIC BLISS	1	80	0	200 000.00	0.00
4	Q2017/088	IN-HOUSE TRAINING SUPPLY CHAIN MANAGEMENT INTERVENTION FOR MUNICIPAL OFFICIALS (12 MONTHS TRAINING INTERVENTION)	03/04/2018	CAPE PENINSULA UNIVERSITY OF TECHNOLOGY	0	80	0	200 000.00	0.00
5	Q2017/091	IN-HOUSE TRAINING INTERVENTION FOR OFFICE ADMINISTRATORS/ CLERKS/ ASSISTANTS WITHIN MUNICIPALITY (12 MONTHS TRAINING INTERVENTION)	03/04/2018	CAPE PENINSULA UNIVERSITY OF TECHNOLOGY	0	80	0	200 000.00	0.00
6	Q2017/101	SERVICING OF THE FIRE SPRINKLER RETICULATION SYSTEM CWDM STELLENBOSCH	03/04/2018	SA FIRE WATCH (PTY) LTD	1	80	0	141 040.80	0.00
7	T2017/046	UPGRADE PERSONNEL QUARTERS, CWDM FIRE STATION, STELLENBOSCH	16/04/2018	PANCARE PROPERTY SERVICES CC	1	80	20	651 056.62	0.00
8	T2017/109	SUPPLY, MODIFYING AND ERECTION OF A STEEL SHIPPING CONTAINER TOWER TRAINING	16/04/2018	MVELAPHANDA MAINTENANCE	1	80	0	751 697.50	0.00

	Contract Number	Type of goods/service acquired	Contract Date	Supplier	B- BBEE contri- bution	PRICE Points (90/80)	B- BBEE Points (20/10)	Contract Value ZAR	Premium Paid
		SIMULATOR AT THE CWDM FIRE STATION, STELLENBOSCH							
9	T2017/101A	CONSTRUCTION / UPGRADING OF ABLUTION FACILITIES IN THE RURAL AREA OF CAPE WINELANDS DISTRICT MUNICIPALITY	16/04/2018	ANCON PROJECTS (PTY) LTD	1	80	20	101 000.00	0.00
10	T2017/101B	CONSTRUCTION / UPGRADING OF ABLUTION FACILITIES IN THE RURAL AREA OF CAPE WINELANDS DISTRICT MUNICIPALITY	16/04/2018	R62 CONSTRUCTION (PTY) LTD	1	80	20	159 500.00	0.00
11	T2017/103	SUPPLY AND IMPLEMENTATION OF A STORAGE SOLUTION	16/04/2018	BYTES SYSTEMS INTEGRATION	4	80	12	1 532 230.10	0.00
12	Q2017/098A	SUPPLY AND DELIVERY OF SANITARY TOWELS	16/04/2018	HILARY'S CANTEEN SUPPLY (PTY) LTD	1	80	0	101 000.00	0.00
13	Q2017/098B	SUPPLY AND DELIVERY OF ADULT DIAPERS	16/04/2018	SICELO AND SONS TRADING	1	79.19	20	101 000.00	0.00
14	Q2017/103	OUTBOUND MESSAGING SERVICE FOR A 12 MONTH PERIOD	18/04/2018	TELKOM SA SOC LTD	0	80	0	101 000.00	0.00
15	Q2017/104	SUPPLY AND INSTALLATION OF HIGH SITE EQUIPMENT ON HIGH SITE ROMANSRIVIER	18/04/2018	QSO COMMUNICATION (PTY) LTD	4	80	0	191 073.82	0.00
16	T2017/111	SUPPLY AND DELIVERY OF MEN'S AND LADIES FOOTWEAR	18/05/2018	TR SUPPLY CC T/A TRF SPORT	1	80	20	101 000.00	0.00
17	Q2017/092	RECRUITMENT OF WARD BASED RISK ASSESSMENT FACILITATORS AND FIELDWORKERS	15/05/2018	AW MANAGEMENT CONSULTING	1	80	20	200 000.00	0.00
18	Q2017/110	SUPPLY, PACKAGING AND DELIVERY OF EDUCATIONAL TOOLKITS	04/05/2018	THE CENTRE FOR EARLY CHILDHOOD DEVELOPMENT	0	80	0	180 000.00	0.00
19	Q2017/111	PRINTING AND DELIVERY OF COLOURING-IN BOOKS	04/05/2018	BLACKBURN SOLUTIONS (PTY) LTD	1	80	20	140 000.00	0.00
20	Q2017/107	IN-HOUSE TRAINING PROGRAMME FOR RISK MANAGEMENT AND AUDITOR MUNICIPAL OFFICIALS	28/05/2018	IA PROFESSIONALS	0	80	0	200 000.00	0.00
21	Q2017/116	CARPET INSTALLATION CWDM OFFICE PAARL	01/06/2018	IBUNGA CLEANING & BRICKS PAVING & PAINTING (PTY) LTD	1	80	0	101 477.15	0.00

	Contract Number	Type of goods/service acquired	Contract Date	Supplier	B- BBEE contri- bution	PRICE Points (90/80)	B- BBEE Points (20/10)	Contract Value ZAR	Premium Paid
22	T2018/001	SHORT-TERM INSURANCE BROKER FOR THE PERIOD 01 JULY 2018 TO 30 JUNE 2021	18/06/2018	NICO SWART CONSULTANCY	0	80	0	1 138 215.00	0.00
23	T2018/003	PROVISION OF COLOCATION SERVICE (FOR DISASTER RECOVERY) FOR 36 MONTHS	20/06/2018	LIQUID TELECOMMUNICATIONS SA (PTY) LTD	4	80	12	2 802 598.64	0.00
24	T2018/064	SUPPLY, INSTALLATION, COMMISSIONING AND MONITORING OF A VEHICLE TRACKING SYSTEM FOR THE CAPE WINELANDS DISTRICT MUNICIPALITY FOR THE PERIOD 01 JULY 2018 TO 30 JUNE 2021	20/06/2018	AUTOMATED FLEET SOLUTIONS (PTY) LTD	1	80	20	335 739.70	0.00
25	T2018/024	MAINTENANCE CONTRACT OF CAPE WINELANDS DISTRICT MUNICIPALITY'S RADIO HIGH SITES AND ALL MOBILE AND PORTABLE RADIOS FOR THE PERIOD 01 JULY 2018 TO 30 JUNE 2021	18/06/2018	QSO COMMUNICATIONS (PTY) LTD	4	80	12	272 840.00	0.00
26	T 2018/025	RADIO HIGH SITE DEVELOPMENT	18/06/2018	QSO COMMUNICATIONS (PTY) LTD	4	80	12	416 898.00	0.00
27	T2018/028A	CLEANING / GARDENING / REFRESHMENT SERVICES IN STELLENBOSCH FOR THE PERIOD 01 JULY 2018 TO 30 JUNE 2019	18/06/2018	B AND Z TRADING (PTY) LTD	1	80	20	123 245.40	0.00
28	T2018/028B	CLEANING / GARDENING / REFRESHMENT SERVICES IN STELLENBOSCH FOR THE PERIOD 01 JULY 2018 TO 30 JUNE 2019	18/06/2018	SAMCHO CLEANING SERVICES (PTY) LTD	1	80	20	101 000.00	0.00
29	T2018/028C	CLEANING / GARDENING / REFRESHMENT SERVICES IN PAARL & WELLINGTON FOR THE PERIOD 01 JULY 2018 TO 30 JUNE 2019	18/06/2018	TOP N NOS CC	1	80	20	101 000.00	0.00
30	T2018/028D	CLEANING / GARDENING / REFRESHMENT SERVICES IN STELLENBOSCH FOR THE PERIOD 01 JULY 2018 TO 30 JUNE 2019	18/06/2018	EL-CHANNUN TRADING (PTY) LTD	1	80	20	101 000.00	0.00
31	T2018/028E	CLEANING / GARDENING / REFRESHMENT SERVICES IN STELLENBOSCH, PAARL, CERES, WORCESTER AND ROBERTSON FOR THE PERIOD 01 JULY 2018 TO 30 JUNE 2019	18/06/2018	THINK SMART CLEAN (PTY) LTD	1	80	20	168 000.00	0.00
32	T 2018/021	DATA PROTECTION SERVICE PROVIDER: OFF SITE STORAGE FOR THE PERIOD 01 JULY 2018 TO 30 JUNE 2021	18/06/2019	METROFILE (PTY) LTD	4	80	12	195 180.51	0.00
33	Q2017/119B	SUPPLY AND DELIVERY OF CAST IRON TABLES AND CHAIRS	25/06/2018	HILARY'S CANTEEN SUPPLY (PTY) LTD	1	80	20	161 760.00	0.00

Transactions concluded with - "Close family members of persons in the service of the state"

Disclosures: In terms of Regulation 45 awards to close family members of persons in the service of the state must be included in the notes to the annual financial statements of a municipality or municipal entity if more than R2 000, to a person who is a spouse, child or parent of a person in the service of the state, or has been in the service of the state in the previous twelve months.

Supplier's Name	Relationship	Capacity	3 rd Quarter 2017/2018	4 th Quarter 2017/2018
AE HUMAN T/A ASTRA CATERING	CHILD	LENACHE BURGER-HEALTH PRACT	10 000.00	58 430.00
AJEE CONSULTANCY CC	SPOUSE	HUSBAND IS IN SA POLICE FORCE	0.00	19 425.00
AMERICA BUSDIENS	CHILD	VH AMERICA - CWDM WORKSHOP	6 450.00	4 000.00
C BAR LANDSCAPING CC	COUSIN	E NIEMAND CWDM COUSIN OF J A H	0.00	398 016.64
FAURE AND FAURE INCORPORATED	SPOUSE	LW FORTUIN- JUSTICE DEPARTMENT	1 140.00	1 140.00
GRYDE ENTERPRISES (PTY) LTD	CHILD	G BRANDON - DEPT. CORRECTIONAL	0.00	0.00
J WALTERS T/A J C TRAVEL	SPOUSE	TEACHER: WCED	3 400.00	3 200.00
JAH GUIDE DAVIDS AGRICULTURE (PTY) LTD	SPOUSE	SAPS - WIFE OF DIRECTOR	86 871.24	242 221.30
LUMBER & LAWN (PTY) LTD	SPOUSE	WIFE: TEACHER LOCHNERHOF PRIM	7 004.17	2 680.63
M & N BAKWERKE CC	BROTHER/SISTER	E NIEMAND - SCM STELLENBOSCH	8 127.00	59 388.22
MASIQHAME TRADING 77 CC	CHILD	DEPT. OF AGRICULT. & FORISTRY	15 752.70	20 282.40
MORESON GRONDVERSKUIWERS BK	CHILD	WORK FOR DEPT. OF HEALTH	1 780 978.34	1 396 518.76
NCC ENVIRONMENTAL SERVICES (PTY) LTD	SPOUSE	WIFE WORK AT CITY OF CAPE TOWN	370 112.40	309 506.30
PISTON POWER CHEMICALS CC	SPOUSE	WORK FOR DEPT. OF EDUCATION	40 715.10	101 558.60
PRICE CATERING AND CLEANING (PTY) LTD	CHILD	C PRICE - CAPE WINELANDS DM	1 100.00	37 710.00
ROBERTSON SHELL TRUST	SPOUSE	WCED- MR DB AUGUSTYN	22 973.10	22 066.90
S PIETERSEN T/A SP HEALTH AND SANITATION	PARENT	A ALLOM - CLLR. DRAKENSTEIN	18 848.20	19 089.90
SMEC SOUTH AFRICA (PTY) LTD	SPOUSE	YVONNE PHOSA - MEC: ECON.DEV.	766 606.45	1 113 667.05
SMS ICT CHOICE (PTY) LTD	SPOUSE	N MAQULA - DEPT OF HUMAN SETTL	166 068.28	0.00
THE BUSINESS ZONE 932 CC T/A JLM24 SERVICE	SPOUSE	PERIODIC EXAMINATIONS: WCED	16 738.00	2 000.00

R 3 322 884.98 3 810 901.70

DISCLOSURE OF BENEFITS IN TERMS OF THE LOCAL GOVERNMENT: MUNICIPAL SYSTEMS ACT 32 of 2000

In terms of **Schedule 1. 5(2)** A councillor who, or whose spouse, partner, business associate or close family member, acquired or stands to acquire any direct benefit from a contract concluded with the municipality, must disclose full particulars of the benefit of which the councillor is aware at the first meeting of the municipal council at which it is possible for the councillor to make the disclosure; and

In terms of **Schedule 2. 5(1)** A staff member of a municipality who, or whose spouse, partner, business associate or close family member, acquired or stands to acquire any direct benefit from a contract concluded with the municipality, must disclose in writing full particulars of the benefit to the council.

IN ADDITION TO REGULATION 45 ABOVE - THE FOLLOWING PAYMENTS WERE IDENTIFIED:

Beneficiary's Name	Relationship	Associate	3 rd Quarter 2017/2018	4 th Quarter 2016/2017
No instances of this nature could be identified			0.00	0.00
		R	0.00	0.00

Necessary internal controls are implemented to consider the possibility, and to assess the likelihood, that a relationship between the key management and councillors of the Municipality and related parties of suppliers with whom the Municipality does business with would be able to influence a contract concluded by the Municipality in their mutual dealings, as envisaged in Schedules 1 par.5(2) and 2 par. 5(1) of the Municipal Systems Act.